



# WHO WE ARE

PRO® Shocks is an established manufacturing company that has been building shocks, servicing customers needs, and delivering championships for over 30 years. The key to our success is attention to detail.

Our shocks are carefully built to strict tolerances to ensure maximum value and performance. We back up our suspension components with talented sales, tech and customer service personnel to ensure you receive the product you want, the answers you need and the support you demand.



The PRO® Shocks reputation for building winning racing and performance shocks begins with the company's comprehensive knowledge of chassis dynamics. The proven performance that makes PRO® Shocks suspension systems famous for quality comes from a precision manufacturing environment.



#### PREMIER DESIGN & ENGINEERING

Our great products start with the best design and engineering people. Our engineering team is one of the most experienced in the industry. PRO<sup>®</sup>Shocks products are known for reliability, performance, value and innovation. Before we ever release the first iteration of a new product, we use a combination of: vehicle data collection tools, 3-D design software, extensive CAD modeling, finite element analysis testing, laboratory testing and extensive field trials to make sure you are getting the best product for your money. We spend countless hours on the road testing and refining our products at the tracks with our customers so you can be sure our products will work as advertised every time!





### MANUFACTURING EXCELLENCE

We have built a winning reputation by manufacturing and building quality suspension components for over 3 decades. Producing shocks that win on all levels starts with a comprehensive knowledge of chassis dynamics. From there, stringent tolerances are held during the assembly and dyno process so that the finished product performs better than expected. At PRO® Shocks, winning is something we enjoy doing every day. Success starts with attention to detail and ends with you.



## UNRIVALED CUSTOMER SERVICE & TRAINING

Building a program that has been an industry leader for over 30 years starts with great people. The sales, tech and customer support team is made up of dedicated, race oriented professionals who understand the industry, the need to get it right and the desire to serve. Our goal is to offer excellent service.



#### WINNING PRODUCTS

The PRO® Shocks advantage is available in thousands of products for a wide range of applications. The common thread that ties all PRO® Shocks products together is performance. PRO® Shocks products are built to perform because we like to win! Manufacturing a second place product just doesn't interest us. Our unrelenting passion to be the best is the reason professional racers have relied on PRO® Shocks products for over 30 years!

#### TRACK-SIDE SERVICE

PRO® Shocks strives to provide you with the best products and service in the industry. As part of our service-oriented philosophy, we have three track service vehicles staffed with shock technicians to visit racetracks around the country. From our 40' Renegade Shock Service Truck, 38' Gold Rush Gooseneck Shock Service Trailer and our Shock Service Sprinter Van, we are able to repair and revalve PRO® Shocks for our customers on the spot.

This service not only provides convenience in time and freight savings for our customers but also keeps our techs on the cutting edge of the latest trends. Our shock service vehicles travel with a knowledgeable staff of technicians, shock dynos, repair/revalve parts and a spring load rater to help you make those crucial coil-over bumpstop and spring changes. Look for one of our mobile shock service vehicles at a track near vou!



#### LIMITED WARRANTY

AFCO Performance Group will repair or replace any products found upon our inspection to be defective in workmanship or material within 12 months from date of purchase for the original purchaser. Except for the limited warranty set forth herein, AFCO Performance Group makes no warranties either expressed or implied, written or oral, with regard to the products including, without limitation, any warranty of merchantability or fitness for a particular purpose. In no event shall AFCO Performance Group be liable for any special, incidental or consequential damages, or any other damages whatsoever arising out of or connected with the use or misuse of the products. Purchasers acknowledge and agree that no person, entity or agent of AFCO Performance Group has any authority to make any statement contrary to this disclaimer and that any warranty statements or representations allegedly made on behalf of AFCO Performance Group by any such person, entity or agent are void. AFCO Performance Group products are not D.O.T. approved or intended for street use. Purchasers are relying solely on their own skill and judgment to select, purchase and use suitable products and assume all responsibility and risk with regard thereto.

> © Copyright 2025 AFCO Performance Group -Printed in the U.S.A.-

This catalog may not, in whole or in part, be copied, photocopied, reproduced, or converted to any electronic or machine-readable form without written consent of AFCO Performance Group.

# VISIT US ONLINE AT PROSHOCKS.COM



- FIND A REBUILDER
- **WATCH TUTORIALS**
- **SHOP THE ONLINE STORE**
- **PLACE AN ORDER**











# OPEN WHEEL, ASPHALT MODIFIED, ASPHALT LATE MODEL, DIRT LATE MODEL

## **BIG BODY ADJUSTABLE**

A2/ACF2 **SERIES PAGE 6-7** 



STROKE	BODY O.D.	COMPRESSED	EXTENDED	
6"	2"	12.125"	18.625"	•
7"	2"	13.125"	20.625"	
8"	2"	14.125"	22.625"	
9"	2"	15.125"	24.625"	

DOUBLE ADJUSTABLE

SINGLE ADJUSTABLE

NON-ADJUSTABLE

NON-ADJUSTABLE

SINGLE ADJUSTABLE

NON-ADJUSTABLE

23.5"

# **BIG BODY ADJUSTABLE**

A1/ACF1 **SERIES** 





	STROKE	BODY O.D.	COMPRESSED	EXTENDED
_	5" (ACF1 ONLY)	2"	11.25"	15.75"
	6"	2"	12.25"	17.75"
	7"	2"	13.25"	19.75"
	8"	2"	14.25"	21.75"
	9"	2"	15.25"	23.75"

# **BIG BODY NON-ADJUSTABLE**

A X/ACF X **SERIES** 





STROKE	BODY O.D.	COMPRESSED	EXTENDED
5" (ACF X ONLY)	2"	10.5"	15.5"
6"	2"	11.5"	17.5"
7"	2"	12.5"	19.5"
8"	2"	13.5"	21.5"

14.5"

## **BIG BODY NON-ADJUSTABLE**

A/AC **SERIES** 

PAGE 14-15



	STROKE	BODY O.D.	COMPRESSED	EXTENDED	
_	5" (AC ONLY)	2"	10.5"	15.5"	
	6"	2"	11.5"	17.5"	
	7"	2"	12.5"	19.5"	
	8"	2"	13.5"	21.5"	
	9"	2"	14.5"	23.5"	

# **OPEN WHEEL**

### **SMALL BODY BULB ADJUSTABLE GAS**

G/GC **SERIES** PAGE 12-13



STROKE	BODY O.D.	COMPRESSED	EXTENDED
5" (GC ONLY)	1.63"	11.68"	16.68"
6"	1.63"	12.68"	18.68"
7"	1.63"	13.68"	20.68"
8" (G ONLY)	1.63"	14.68"	22.68"

# **SMALL BODY NON-ADJUSTABLE**

**ASB SERIES** PAGE 16-17



STROKE	BODY O.D.	COMPRESSED	EXTENDED
5"	1.63"	10.5"	15.5"
6"	1.63"	11.5"	17.5"
7"	1.63"	12.5"	19.5"
8"	1.63"	13.5"	21.5"

#### **OPEN WHEEL MODIFIED**

# NON-ADJUSTABLE

STROKE	BODY O.D.	COMPRESSED	EXTENDED
7"	2"	12.5"	19.5"
9"	2"	14.5"	23.5"



**STEEL BIG BODY NON-ADJUSTABLE WB SERIES** 

PAGE 18-19

# NON-ADJUSTABLE

STROKE	BODY O.D.	COMPRESSED	EXTENDED
4"	2"	9.5"	13.5"
5"	2"	10.5"	15.5"
6"	2"	11.5"	17.5"
7"	2"	12.5"	19.5"
8"	2"	13.5"	21.5"
9"	2"	14.5"	23.5"



**STEEL BIG BODY NON-ADJUSTABLE TAKE APART** 

TA SERIES

PAGE 20-21

STROKE	BODY O.D.	RIDE HEIGHT	MOUNTING TYPE
3"	1.63"	10.5"	URETHANE OR BEARING
4"	1.63"	11.5"	URETHANE OR BEARING
5"	1.63"	13.5"	URETHANE OR BEARING
6"	1.63"	15"	LIBETHANE OR REARING



**STREET RODS** 

PAGE 24-25

# **BUILD YOUR OWN ASB/SR SERIES**

Construct a shock to meet your specific needs.

Choose from a selection of part numbers to modify. Pick your components and accessories to build a unique shock.

































**OVAL TRACK COIL-OVER KITS** 













ACF, AC, ASB, TA, WB SERIES

**ACCESSORIES** 

PAGE 22-23

**SHOCK** 

PAGE 28

# **SPRINGS AND ACCESSORIES**

**CHROME SPRINGS** 

PAGE 26

**CHROME & BLACK** TAPERED SPRINGS

PAGE 27

**GO** 











(ALUMINUM BIG BODY)

# **A2 SERIES DOUBLE ADJUSTABLE**



A2 Series
Double Adjustable:
\$602.99<sub>Fa</sub>

Keeping the drive to stay on top of the shock world, the engineers at PRO® Shocks have designed a double rebound adjustable shock. The A2/ACF2 Series offers independent high and low-speed adjustability. By having a low-speed adjuster through the rod end, the user is given the ability to make easier and faster valve changes. By separating the high and low speed in the system, the A2/ACF2 shock gives multiple rebound valving options while maintaining little to no hysteresis. With the adjustment range in the shock, the racer is able to fine-tune their car to maximum speed. Each shock will come serial numbered and dyno tested to ensure optimum performance and driver feel. Call PRO® Shocks to get the specific valving for your racing application.

- Independent high and low-speed rebound adjustability.
- Large range of rebound options with little to no hysteresis.
- 32 clicks of low-speed adjustment and 40 clicks of high-speed adjustment for ultimate tuning.
- Steel billet piston design for internal sealing and endurance.
- Fluid recirculation system to balance internal pressures and give the ultimate in driver feel.

> SEE PAGE 27 FOR VALVE CODE OPTIONS AND PAGE 31 FOR DYNO CHARTS.



# **ACF2 SERIES DOUBLE ADJUSTABLE**

#### **HOW TO SPECIFY YOUR SHOCK**

To order the shock combination you want, construct your shock part number by following the example below. The shock series is the first designation, then the stroke length number. Next, choose the compression valving range and then the adjustable rebound valving range. See example below.

ACF2 Series Double Adjustable:

	SHOCK Series	+ STROKE LENGTH	+ COMPRESSION VALVING OPTION	+	ADJ. REBOUND Valving Ranges	=	PART Number	
EXAMPLE:	A2 or ACF2	7"	5		8-12		ACF2758-12	

	POSSIBLE COMBINATIONS				
SHOCK SERIES	STROKE OPTIONS	COMPRESSION VALVING OPTIONS	REBOUND VALVING RANGES		
A2 or ACE2	6". 7". 8" or 9"	0.5 to 9	3-7. 6-11. 8-12. 10-14		

**CUSTOM VALVING OPTIONS AVAILABLE** 

#### C356 COMPLETE 2.5" FLAT COIL-OVER KIT - \$74.99

**NEW AND IMPROVED SEAT RETENTION SYSTEM!** 

-Requires New B213 or B213-1 Billet Rod End.



#### C357 COMPLETE 2.5" TAPERED COIL-OVER KIT - \$74.99



-Requires New B213 or B213-1 Billet Rod End.



#### BILLET ROD ENDS B213 - \$100.99 / B213-1 - \$111.99

- High quality billet rod end.
- Accommodates new and improved seat retention system.



B213-1



(ALUMINUM BIG BODY)

# A1 SERIES SINGLE ADJUSTABLE



A1 Series
Single Adjustable:
\$424.99 Factor

The A1/ACF1 Single Adjustable Series has been designed based on driver input and on-track performance. Through racing applications and in-house dyno evaluation, PRO® has developed the ultimate rebound adjustable shock. Each aluminum PRO® Twin Tube Shock is carefully hand-built and comes with a serial numbered dyno graph for reference setting. PRO® Shocks carries all of the popular valve combinations and custom valving options are available. Call PRO® Shocks for details.

- Valve body with 32 clicks of adjustment for fine-tuning.
- Low-speed adjustable for the ultimate driver feel.
- Steel billet piston design for internal sealing and endurance.
- Low-friction steel bearing rotates freely and withstands high temperatures.

> SEE PAGE 27 FOR VALVE CODE OPTIONS AND PAGE 30 FOR DYNO CHARTS.

Matt Hirschman

One of the control o

# **ACF1 SERIES SINGLE ADJUSTABLE**

#### **HOW TO SPECIFY YOUR SHOCK**

To order the shock combination you want, construct your shock part number by following the example below. The shock series is the first designation, then the stroke length number. Next, choose the compression valving number and then the adjustable rebound valving range. See example below.

ADJ. REBOUND VALVING RANGES PART Number SHOCK STROKE COMPRESSION SERIES VALVING OPTION LENGTH **EXAMPLE:** A1 or ACF1 ACF1684-7

ACF1 Series Single Adjustable: \$**424**.99<sub>Ea.</sub>

POSSIBLE COMBINATIONS				
SHOCK	STROKE	COMPRESSION VALVING OPTIONS	REBOUND	
SERIES	OPTIONS		VALVING RANGES	

0.5 to 9

**CUSTOM VALVING OPTIONS AVAILABLE** 

#### C352 COMPLETE 2.5" FLAT COIL-OVER KIT - \$74.99

5" (ACF1 ONLY), 6", 7", 8" or 9"

#### **NEW AND IMPROVED SEAT RETENTION SYSTEM!**

A1 or ACF1

-Requires New B212 or B212-1B Billet Rod End.



#### C353 COMPLETE 2.5" TAPERED COIL-OVER KIT - \$74.99



**NEW AND IMPROVED SEAT RETENTION SYSTEM!** 

-Requires New B212 or B212-1B Billet Rod End.

#### B212 AND B212-1B BILLET ROD ENDS - \$34.99

- High quality billet rod end.
- Accommodates new and improved seat retention system.



3-6, 4-7, 6-9, 8-10, 10-12, 12-14

B212-1B



(ALUMINUM BIG BODY)

# A X-SERIES NON-ADJUSTABLE



A X-Series
Non-Adjustable:
\$204 99

The Non-Adjustable Black X-Series has been designed based on driver input and on-track performance. Through racing applications and in-house dyno evaluation, PRO° has developed the ultimate non-adjustable shock. Each PRO° Twin Tube Shock is carefully hand-built and dyno sheets are included with every shock. PRO° Shocks carries all of the popular valve combinations. The smooth finish shocks are targeted at Sprint Car applications. The threaded finish shocks are targeted at Pavement and Dirt Late Model applications.

- Upgraded shaft seals to protect shocks from dirt and debris.
- Wear-resistant steel billet pistons for improved sealing and increased durability.
- Dual bleed ports in body for more consistent builds.
- High precision components for more consistent builds.
- Optimized low-speed control for the ultimate in driver feel.
- Rebuildable and revalveable.

#### SEE PAGE 27 FOR VALVE CODE OPTIONS.

BILLET ROD ENDS B200AB - \$34.99, 55000053420 - \$34.99

High-quality standard billet rod end and 1" extended billet rod end.



**B200AB** 

55000053420



# ACF X-SERIES NON-ADJUSTABLE

#### **HOW TO SPECIFY YOUR SHOCK**

To order the shock combination you want, construct your shock part number by following the example below. The shock series is the first designation, then the stroke length number. Next, choose the compression valving number and then the rebound valving number. See example below.

ACF X-Series Non-Adjustable:

	SHOCK SERIES	+ STROKE LENGTH	+	COMPRESSION VALVING OPTIONS	+	REBOUND Valving options	+	Х	=	PART Number
<b>EXAMPLE:</b>	A or ACF	6"		3		0		Χ		A630X

	POSSIBLE COMBINATIONS								
SHOCK SERIES	STROKE OPTIONS	COMPRESSION VALVING OPTIONS	REBOUND VALVING OPTIONS	BEARING DESIGNATION					
А	6", 7", 8" or 9"	1 to 9	1 to 14	Х					
ACF	5", 6", 7", 8" or 9"	1 to 9	1 to 14	X					

CUSTOM VALVING OPTIONS AVAILABLE - SEE PAGE 27 FOR VALVE CODE OPTIONS.

#### C352 COMPLETE 2.5" FLAT COIL-OVER KIT - \$74.99

#### **NEW AND IMPROVED SEAT RETENTION SYSTEM!**

-Requires New B212B or A550010036B 1" Extended Billet Rod End.



#### C353 COMPLETE 2.5" TAPERED COIL-OVER KIT - \$74.99



#### **NEW AND IMPROVED SEAT RETENTION SYSTEM!**

-Requires New B212B or A550010036B 1" Extended Billet Rod End.



Big Body Bump Cup 11000071611 \$74.99



- High-quality billet rod end.
- Accommodates new and improved seat retention system.





B212B

# **MONOTUBE GAS SERIES**

(ALUMINUM SMALL BODY)

## G SERIES SINGLE ADJUSTABLE



G Series Single Adjustable: \$559\_99\_ca PRO® Shocks is proud to offer the G-Series Small Body Monotube Gas Sprint Car Shocks. The G-Series Shocks feature the latest in Monotube shock technology, along with many other improvements, utilizing over 30 years of Sprint Car shock development knowledge. The internal components of the shock feature a three-piece piston and base valve designed to balance internal pressures. This winning technology yields the industry's best hysteresis levels for maximum traction and driver feel in a lightweight, gas shock package.

- Balanced internal pressures through extensive research and development.
- Newly designed piston and base valve for optimized hysteresis.
- One of the lightest shocks on the market.
- Double-Digressive and Linear-Linear piston options.
- Base valve with tuner-friendly deflective disc technology.
- Available in compression or rebound adjustable.

> SEE PAGE 27 FOR VALVE CODE OPTIONS AND PAGE 29 FOR DYNO CHARTS.



# **MONOTUBE GAS SERIES**

# GC SERIES SINGLE ADJUSTABLE

#### HOW TO ORDER YOUR G or GC SERIES SINGLE ADJUSTABLE SHOCKS

To order the shock combination you want, construct your shock part number by following the examples below. The shock series is the first designation, then the stroke length number. Next, choose the compression valving number and then the rebound valving number. See examples below.

#### **REBOUND ADJUSTABLE EXAMPLE**

SHOCK SERIES	+ STROKE LENGTH	+ COMPRESSION +	REBOUND ADJ NUMBER	+ DIGRESSIVE/LINEAR PISTON (D/L)	EXAMPLE PART NUMBER
G	6" - 8"	2 to 7	2-5.5, 3-6, 4-7	D	G64-36D
GC	5" - 7"	2 to 7	2-5.5, 3-6, 4-7	D	GC54-36D

#### **COMPRESSION ADJUSTABLE EXAMPLE**

SHOCK SERIES	+ STROKE + LENGTH +	COMPRESSION ADJ NUMBER	+ REBOUND + NUMBER	+ DIGRESSIVE/LINEAR PISTON (D/L)	EXAMPLE PART NUMBER
G	6" - 8"	4-6, 5-7	2 to 7	D	G846-4D
GC	5" - 7"	4-6, 5-7	2 to 7	D	GC546-4D

#### G or GC SERIES SINGLE ADJ. CUSTOM BUILD SHOCKS

G or GC Series Rebound Adjustable Custom Build GC5ARD, G(or GC)6ARD, G(or GC)7ARD, G8ARD

G or GC Series Compression Adjustable Custom Build

GC5ACD, G(or GC)6ACD, G(or GC)7ACD, G8ACD

#### GC SERIES C332 COIL-OVER KIT - \$74.99



#### G and GC SERIES SHOCK ACCESSORIES

Gas Pressure Gauge, Part #GAUGE - \$89.99	
Double Digressive Piston Assembly, Part #1100006445 - \$91.99	-
Linear Piston, Part #110000650 - \$58.99	
Linear Piston Plate - High Flow, Part #1100006443 - \$37.99	
Bump Cup, Part #11000071610 - \$74.99	(8)
1" Extended Rod End, Part #11000024144 - \$102.99	
Bumpstop 58mm Soft Red, Part #223527 - \$29.99	
Bumpstop 58mm Medium Natural, Part #223533 - \$29.99	
Bumpstop 58mm Hard Blue, Part #223539 - \$29.99	
Remote Adapter Kit, Part #550040022 - \$15.99	





(ALUMINUM BIG BODY)

# A SERIES NON-ADJUSTABLE



# **AC SERIES NON-ADJUSTABLE**

#### **HOW TO SPECIFY YOUR SHOCK**

To order the shock combination you want, construct your shock part number by following the example below. The shock series is the first designation, then the stroke length number. Next, choose the compression valving number and then the rebound valving number. See example below.

	SHOCK SERIES	+ STROKE LENGTH	+ COMPRESSION VALVING OPTIONS	+	REBOUND Valving options	+	В	=	PART Number
<b>EXAMPLE:</b>	A or AC	6"	3		0		В		A630B

Non-Adjustable:

**AC Series** 

	POSSIBLE COMBINATIONS								
SHOCK SERIES	STROKE OPTIONS	COMPRESSION VALVING OPTIONS	REBOUND VALVING OPTIONS	BEARING DESIGNATION					
А	6", 7", 8" or 9"	0.5 to 9	0.5 to 14	В					
AC	5", 6", 7", 8" or 9"	0.5 to 9	0.5 to 14	В					

CUSTOM VALVING OPTIONS AVAILABLE - SEE PAGE 27 FOR VALVE CODE OPTIONS.

#### STANDARD C320 COMPLETE 2.5" COIL-OVER KIT - \$69.99

2.5" TAPERED COIL-OVER KIT FOR USE WITH STANDARD **B200 ROD END!** 

See pages 22-23 for Oval Track Accessories.



#### C349 AND C350 COMPLETE 2.5" COIL-OVER KITS - \$74.99

NEW AND IMPROVED SEAT **RETENTION SYSTEM!** 

-Requires New B212 or B212-1B Billet Rod End.



NEW AND IMPROVED SEAT **RETENTION SYSTEM!** 

-Requires New B212 or B212-1B Billet Rod End.





- High quality billet rod end.
- Accommodates new and improved seat retention system.





C349 FLAT COIL-OVER

TAPERED COIL-OVER



(ALUMINUM SMALL BODY)

# ASB SERIES NON-ADJUSTABLE



# ASB SERIES NON-ADJUSTABLE

#### **HOW TO SPECIFY YOUR NON-ADJUSTABLE SHOCK**

To order the shock combination you want, construct your shock part number by following the example below. The shock series is the first designation, then the stroke length number. Next, choose the compression valving number and then the rebound valving number. See example below.

EXAMPLE:	SHOCK Series	+ STROKE LENGTH	+	COMPRESSION VALVING OPTIONS	+	REBOUND Valving options	+	BEARING Designation	=	PART Number
NON-ADJ.	ASB	6"		3		3		В		ASB633B

	POPULAR NON-ADJUSTABL	E VALVING COMBINATION	S
VALVING	6" STROKE	7" STROKE	8" STROKE
3 VALVE	ASB630B	ASB730B	ASB830B
3-5 VALVE	ASB635B	ASB735B	ASB835B
4 VALVE	ASB640B	ASB740B	ASB840B
4-6 VALVE	ASB646B	ASB746B	ASB846B
5 VALVE	ASB650B	ASB750B	ASB850B
5-1 VALVE	ASB651B	ASB751B	ASB851B
5-2 VALVE	ASB652B	ASB752B	ASB852B
5-3 VALVE	ASB653B	ASB753B	ASB853B
5-4 VALVE	ASB654B	ASB754B	ASB854B
5-7 VALVE	ASB657B	ASB757B	ASB857B

**CUSTOM VALVING OPTIONS AVAILABLE** 

ASB Series Non-Adjustable:

**ASB SERIES SMALL BODY THREADED** 



#### **VISIT US ONLINE AT PROSHOCKS.COM**

- FIND A REBUILDER
- WATCH TUTORIALS
- SHOP THE ONLINE STORE PLACE AN ORDER









# **WB SERIES**

(STEEL BIG BODY)

# **WB SERIES NON-ADJUSTABLE**



The PRO® WB Series Shocks feature a hardened 9/16" shaft with a non-removable rod end while still maintaining our superior, yet economical gas cell design. A snap ring groove has also been added to allow the use of a coil-over kit. These shocks are ideal for any type of racing that requires a steel body non-rebuildable style shock.

- Hardened 9/16" shaft with non-removable rod end.
- Twin tube design for a great driver feel.
- Available in a wide range of valve options tune your chassis for speed.
- Split valve options available for maximum traction.
- Great shock for both dirt and asphalt.

#### **HOW TO SPECIFY YOUR SHOCK**

To order the shock combination you want, construct your shock part number by following the example below. The shock series is the first designation, then the stroke length, compression valving, rebound valving, and black body WB Series designation. **An example part number would be WB735BK.** 

SHOCK SERIES	STROKE LENGTH	COMPRESSION VALVING	REBOUND VALVING	BLACK BODY WB
WB	7	3	5	BK

DESCRIPTION	7" STROKE	9" STROKE
3 VALVE	•	WB93BK
3-5 VALVE	WB735BK	WB935BK
4 VALVE	WB74BK	WB94BK
4-6 VALVE	WB746BK	WB946BK
4-8 VALVE	WB748BK	•
5 VALVE	WB75BK	WB95BK
5-3 VALVE	WB753BK	WB953BK
6 VALVE	WB76BK	WB96BK
7 VALVE	WB77BK	•
7-2 VALVE	•	WB972BK
9-1 VALVE	WB791BK	WB991BK

# WB SERIES

# **WB SERIES NON-ADJUSTABLE**

# **WB ACCESSORIES**

# 2.5" SPRING COIL-OVER KIT

FOR BLACK BODY WB "WITH NON-REMOVABLE ROD END"

\$79.99 20125A-7



20133



INDIVIDUAL ACCESSORIES

SPRING SEAT ONLY ADJUSTER NUT ONLY





PART #

20133





PRICE \$47.99

\$42.99



INDIVIDUAL ACCESSORIES	PART #	PRICE
SNAP RING	10242	\$5.99
PIN	10157	\$10.99

# **5" SPRING COIL-OVER KIT**

FOR BLACK BODY WB "WITH NON-REMOVABLE ROD END"

\$169.99 20125A-7K



20128





INDIVIDUAL ACCESSORIES	PART #	PRICE
SQUARE RING	20122-4	\$6.99
TIE WRAPS	20132	\$0.99

FOR BLACK BODY WB SERIES "WITH REMOVABLE ROD END" COIL-OVER KITS SEE PAGE 23.

FOR "GOLD BODY" WB SERIES COIL-OVER KITS SEE PAGE 23.



# TAKE APART SERIES

(STEEL BIG BODY)

# TA SERIES NON-ADJUSTABLE



# TAKE APART SERIES

# TA SERIES NON-ADJUSTABLE

TA NON-ADJUSTABLE SMOOTH BIG BODY STEEL

#### **HOW TO ORDER YOUR TA NON-ADJUSTABLE SHOCKS**

To order the shock combination you want, construct your shock part number by following the example below. The shock series is the first designation, then the stroke length number. Next, choose the compression valving number and then the rebound valving number. See example below.

	SHOCK SERIES	+ STROKE LENGTH	+	COMPRESSION VALVING OPTIONS	+	REBOUND VALVING OPTIONS	EXAMPLE PART NUMBER
NON-ADILISTABLE	TΔ	4" - 9"		1-9		0.5-14	TA717

	POPULAR NON-ADJUSTABLE VALVING COMBINATIONS												
VALVE	4" STROKE	5" STROKE	6" STROKE	7" STROKE	8" STROKE	9" STROKE	VALVE	4" STROKE	5" STROKE	6" STROKE	7" STROKE	8" STROKE	9" STROKE
3	TA430	TA530	TA630	TA730	TA830	TA930	5-4	TA454	TA554	-	TA754	TA854	TA954
3-5	TA435	TA535	-	TA735	TA835	TA935	5-7	TA457	TA557	-	TA757	TA857	TA957
4	TA440	TA540	-	TA740	TA840	TA940	6	TA460	TA560	TA660	TA760	TA860	TA960
4-6	TA446	TA546	-	TA746	TA846	TA946	6-3	TA463	TA563	-	TA763	TA863	TA963
5	TA450	TA550	TA650	TA750	TA850	TA950	6-4	TA464	TA564	TA664	TA764	TA864	TA964
5-1	-	TA551	-	TA751	TA851	TA951	7	TA470	TA570	-	TA770	TA870	TA970
5-2	TA452	TA552	TA652	TA752	TA852	TA952	8	TA480	TA580	-	TA780	TA880	TA980
5-3	TA453	TA553	-	TA753	TA853	TA953	9-1	TA491	TA591	TA691	TA791	TA891	TA991

**CUSTOM VALVING OPTIONS AVAILABLE** 





\$19.99 each





# **VISIT US ONLINE AT** PROSHOCKS.COM

- FIND A REBUILDER
- SHOP THE ONLINE STORE
- **WATCH TUTORIALS**
- **PLACE AN ORDER**

SCAN THIS QR CODE TO CATALOG!



# **OVAL TRACK ACCESSORIES**

#### **ACF2 SERIES ACCESSORIES**

C357 COMPLETE 2.5" TAPERED COIL-OVER KIT - \$74.99



C356 COMPLETE 2.5" FLAT COIL-OVER KIT - \$74.99



INDIVIDUAL ACCESSORIES	PART #	PRICE
2.5" TAPERED UPPER SPRING SEAT - BLACK	20130B	\$31.99
2.5" FLAT UPPER SPRING SEAT - BLACK	20128DB	\$38.99
C/O NUT, 2-1/8"-10 THREAD BLACK	C354	\$54.99
UPPER SPRING SEAT CLIP RETAINER	10243SR	\$6.99

#### **ACF1 & ACF X-SERIES ACCESSORIES**

C353 COMPLETE 2.5" TAPERED COIL-OVER KIT - \$74.99



INDIVIDUAL ACCESSORIES	PART #	PRICE
2.5" TAPERED UPPER SPRING SEAT - ALUM.	20130B	\$31.99
C/O NUT, 2-1/8"-10 THREAD	C354	\$54.99
UPPER SPRING SEAT CLIP RETAINER	10243SR	\$6.99
SWIVEL DELETE CUP	20128D-2	\$23.99
STANDARD BILLET ROD END	B212	\$34.99
1" EXTENDED BILLET ROD END	B212-1B	\$34.99
WASHER 1.18" X 0.827" X 0.078"	A550090005X	\$3.99



C352 COMPLETE 2.5" FLAT COIL-OVER KIT - \$74.99

l	INDIVIDUAL ACCESSORIES	PART #	PRICE
	2.5" FLAT UPPER SPRING SEAT - ALUM.	20128DB	\$38.99
	C/O NUT, 2-1/8"-10 THREAD	C354	\$54.99
,	UPPER SPRING SEAT CLIP RETAINER	10243SR	\$6.99
	SWIVEL DELETE CUP	20128D-2	\$23.99
	STANDARD BILLET ROD END	B212	\$34.99
	1" EXTENDED BILLET ROD END	B212-1B	\$34.99
	WASHER 1.18" X 0.827" X 0.078"	A550090005X	\$3.99

#### **AC, ACR1 SERIES NON-ADJUSTABLE ACCESSORIES**


C350 COMPLETE 2.5" TAPERED COIL-OVER KIT FOR NON-ADJ. AC, ACR1 SERIES - \$74.99 NOTE: For use with new B212 or B212-1B billet rod end.

C349 COMPLETE 2.5" FLAT COIL-OVER KIT FOR NON-ADJ. AC, ACR1 SERIES - \$74.99 NOTE: For use with new B212 or B212-1B billet rod end.



INDIVIDUAL ACCESSORIES	PART #	PRICE
2.5" TAPERED UPPER SPRING SEAT - ALUM.	20130B	\$31.99
2.5" AC SHOCK ADJUSTABLE NUT	C321	\$34.99
UPPER SPRING SEAT CLIP RETAINER	10243SR	\$6.99
SWIVEL DELETE CUP	20128D-2	\$23.99
STANDARD BILLET ROD END	B212	\$34.99
1" EXTENDED BILLET ROD END	B212-1B	\$34.99
WASHER 1.18" X 0.827" X 0.078"	A550090005X	\$3.99





#### C320 COMPLETE 2.5" COIL-OVER KIT FOR NON-ADJ. AC SERIES - \$69.99 NOTE: For use with standard B200 rod end.



INDIVIDUAL ACCESSORIES	PART #	PRICE
2.5" UPPER SPRING SEAT - ALUM.	C303	\$39.99
2.5" AC SHOCK ADJUSTABLE NUT	C321	\$34.99
"DIAPER PIN" - BB	10157	\$10.99

#### **INDIVIDUAL ACCESSORIES**



INDIVIDUAL ACCESSORIES	PART #	PRICE
1/2" I.D. "BB" BEARING MOUNT	B200A	\$34.99
2.25" ADJUSTABLE NUT	C341	\$24.99

C304	
0	



INDIVIDUAL ACCESSORIES	PART #	PRICE
2" WASHER - STAINLESS STEEL	C304	\$10.99
WASHER 1.18" X 0.827" X 0.078"	A550090005X	\$3.99

# **OVAL TRACK ACCESSORIES**

#### **SBA, ASB SERIES ACCESSORIES**

#### C330 COMPLETE 1.875" COIL-**OVER KIT FOR ASB - \$74.99**



#### C335 COMPLETE 2.5" COIL-OVER KIT FOR ASB - \$64.99



#### **ADDITIONAL ACCESSORIES**







INDIVIDUAL ACCESSORIES	PART #	PRICE
1.875" UPPER SPRING SEAT - ALUM.	C378	\$39.99
1.875" ASB SHOCK ADJUSTABLE NUT	C331	\$39.99
"DIAPER PIN" - SB	C323	\$5.49
2.5" UPPER SPRING SEAT - ALUM.	C303	\$39.99
2.5" ASB SHOCK ADJUSTABLE NUT	C336	\$34.99
1/2" I.D. "SB" BEARING MOUNT	B275	\$34.99
DOUBLE SPRING SLEEVE	C401	\$39.99
JAM NUT DOUBLE SPRING KIT	C402	\$20.99

#### **GOLD BODY WB AND TA SERIES ACCESSORIES**

#### C300 2.5" SPRING COIL-OVER KIT - \$84.99



#### C327 5" SPRING COIL-OVER KIT - \$109.99



#### **LIMITED WARRANTY**

AFCO Performance Group will repair or replace any products found upon our inspection to be defective in workmanship or material within 12 months from date of purchase for the original purchaser. Except for the limited warranty set forth herein, AFCO Performance Group makes no warranties either expressed or implied, written or oral, with regard to the products including, without limitation, any warranty of merchantability or fitness for a particular purpose. In no event shall AFCO Performance Group be liable for any special, incidental or consequential damages, or any other damages whatsoever arising out of or connected with the use or misuse of the products. Purchasers acknowledge and agree that no person, entity or agent of AFCO Performance Group has any authority to make any statement contrary to this disclaimer and that any warranty statements or representations allegedly made on behalf of AFCO Performance Group by any such person, entity or agent are void. AFCO Performance Group products are not D.O.T. approved or intended for street use. Purchasers are relying solely on their own skill and judgment to select, purchase and use suitable products and assume all responsibility and risk with regard thereto.

> © Copyright 2024 AFCO Performance Group -Printed in the U.S.A.-

This catalog may not, in whole or in part, be copied, photocopied, reproduced, or converted to any electronic or machine-readable form without written consent of AFCO Performance Group.

#### VISIT US ONLINE AT PROSHOCKS.COM



- FIND A REBUILDER
- **WATCH TUTORIALS**
- **SHOP THE ONLINE STORE**
- **PLACE AN ORDER**











# **ASB/SR SERIES**

(ALUMINUM SMALL BODY)

# 3-POSITION REBOUND ADJUSTABLE COIL-OVER



PRO® Shocks delivers the ultimate coil-over Hot Rod shock in the ASB/SR Shock Series. Featuring an all-aluminum body and 3-position rebound adjustable valving, every Hot Rod deserves the plush ride delivered by the ASB/SR shocks. The true benefits from these shocks can be found in the adjustable valving. These shocks can be adjusted from "Soft" for a lightweight car, to "Firm" for a heavier ride, to match the exact valving to the needs of your Hot Rod. Additionally, the aluminum body can be polished to a high luster to accent the looks of your Hot Rod. The ASB/SR Series shocks are available in a wide variety of mounting lengths and urethane end options.

- Adjustable from "Soft" to "Firm".
- Aluminum billet construction.
- Great shock from "T-Bucket" to "Lead Sled".
- Polished finish available by request.
- Must install with shaft pointing up to work properly.



Soft, Medium & Firm Adjustments.

#### > SEE PAGE 31 FOR DYNO CHARTS.

#### **HOW TO ORDER YOUR SHOCKS**

To order the shock combination you want, construct your shock part number by following the example below. The shock series is the first designation, then the stroke length, body type, mount type and finally the optional polished finish and/or small body. An example part number for non-polished would be ASB/SR3AB. That same part number in a polished small body would be ASB/SR3ABPS as shown below.

SHOCK	STROKE	BODY TYPE	MOUNT	POLISHED	1-7/8"
SERIES	LENGTH	(A=ALUM.)	Type	FINISH OPTION	Coil-over kit
ASB/SR	3"	Α	B*	Р	S

\*MOUNT TYPE OPTIONS: B = 1/2" BEARING, B58 = 5/8" BEARING, U = 1/2" URETHANE, U58 = 5/8" URETHANE.

#### **HOW TO CHOOSE YOUR SHOCK LENGTH**

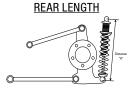
The instructions below are general in scope and cannot encompass every application. To determine the stroke length you need for your application:

FRONT LENGTH

REAR LENGTH

- Set your vehicle at desired ride height.
- Measure from the center of the mount locations.
- Match your length at ride height to the table on the next page.







# ASB/SR SERIES

# **3-POSITION REBOUND ADJUSTABLE COIL-OVER**

#### **HOW TO SPECIFY YOUR SHOCK**

Using the compressed and extended lengths taken from existing shocks may not be the most accurate solution for your vehicle. Set the vehicle at the desired ride height and measure from the center of the upper shock mount to the center of the lower shock mount to determine the length of shock needed and determine your specific mounting configuration. This method of measuring shock lengths works in both coil-over and non-coil-over applications. If a measurement should fall between shock lengths, choose the shock that gives you the most compression travel. Refer to the diagram on page 24 to help determine the shock length for your application.

PART N	UMBER					
NATURAL FINISH Non-adjustable	POLISHED Non-adjustable	STROKE LENGTH	COMPRESSED / Extended Length	RIDE HEIGHT	RECOMMENDED SPRING HEIGHT	MOUNT Type
ASB/SR3AB	ASB/SR3ABP	3"	8.5" / 11.5"	10.5"	7"	1/2" BEARING
ASB/SR4AB	ASB/SR4ABP	4"	9.5" / 13.5"	11.5"	8"	1/2" BEARING
ASB/SR5AB	ASB/SR5ABP	5"	10.5" / 15.5"	13.5"	10"	1/2" BEARING
ASB/SR6AB	ASB/SR6ABP	6"	11.5" / 17.5"	15"	10", 12"	1/2" BEARING
ASB/SR3AU	ASB/SR3AUP	3"	8.5" / 11.5"	10.5"	7"	1/2" URETHANE
ASB/SR4AU	ASB/SR4AUP	4"	9.5" / 13.5"	11.5"	8"	1/2" URETHANE
ASB/SR5AU	ASB/SR5AUP	5"	10.5" / 15.5"	13.5"	10"	1/2" URETHANE
ASB/SR6AU	ASB/SR6AUP	6"	11.5" / 17.5"	15"	10", 12"	1/2" URETHANE
ASB/SR3AB58	ASB/SR3AB58P	3"	8.5" / 11.5"	10.5"	7"	5/8" BEARING
ASB/SR4AB58	ASB/SR4AB58P	4"	9.5" / 13.5"	11.5"	8"	5/8" BEARING
ASB/SR5AB58	ASB/SR5AB58P	5"	10.5" / 15.5"	13.5"	10"	5/8" BEARING
ASB/SR6AB58	ASB/SR6AB58P	6"	11.5" / 17.5"	15"	10", 12"	5/8" BEARING
ASB/SR3AU58	ASB/SR3AU58P	3"	8.5" / 11.5"	10.5"	7"	5/8" URETHANE
ASB/SR4AU58	ASB/SR4AU58P	4"	9.5" / 13.5"	11.5"	8"	5/8" URETHANE
ASB/SR5AU58	ASB/SR5AU58P	5"	10.5" / 15.5"	13.5"	10"	5/8" URETHANE
ASB/SR6AU58	ASB/SR6AU58P	6"	11.5" / 17.5"	15"	10", 12"	5/8" URETHANE

Add an S for 1-7/8" coil-over kit.

- SEE PAGE 24 FOR HELP WITH CHOOSING YOUR SHOCK LENGTH.

#### **BUILD YOUR OWN SHOCK**

To construct a shock to meet your specific needs, first choose your desired part number from the chart below and then choose the appropriate accessories from the parts shown. Note all part numbers for ordering, as you will be building your own shock. When ordering an accessory in a non-polished finish add -10.

PART NUMBER	STROKE LENGTH	COMP. / EXT. LENGTH	RIDE HEIGHT	PRICE
ASB/SR3 *(P)	3"	8.5" / 11.5"	10.5"	\$150.99
ASB/SR4 *(P)	4"	9.5" / 13.5"	11.5"	\$150.99
ASB/SR5 *(P)	5"	10.5" / 15.5"	13.5"	\$150.99
ASB/SR6 *(P)	6"	11.5" / 17.5"	15"	\$150.99





3/8"

# **SPRINGS**

#### (2-5/8" INNER DIAMETER)

# **COIL-OVER SPRINGS**

Inner Diameter: **2-5/8**"

*Chrome C/O Springs:* **\$74.99**<sub>Fa</sub>



Rigorous testing and design have yielded what we believe to be the best-looking and best-performing chrome spring on the market. These springs will provide the strength, durability, and show-stopping good looks you desire.

We completely polish these springs - inside and out - for 360° of high-quality chrome finish. We set out to provide you with a spring that looked amazing on the outside and performed to exceed your expectations. We have achieved our goal with these chrome coil-over springs.

7" SPRINGS		
PART #	RATE	
27300-1CR	300	
27350-1CR	350	
27400-1CR	400	
27450-1CB	450	

8" SPRINGS				
PART #	RATE			
28150-1CR	150			
28200-1CR	200			
28225-1CR	225			
28250-1CR	250			
28300-1CR	300			
28325-1CR	325			
28375-1CR	375			
28400-1CR	400			
28450-1CR	450			
28500-1CR	500			

	10" SF	PRINGS	
PART #	RATE	PART #	RATE
23115CR	115	23300CR	300
23125CR	125	23325CR	325
23140CR	140	23350CR	350
23150CR	150	23375CR	375
23165CR	165	23400CR	400
23175CR	175	23425CR	425
23200CR	200	23450CR	450
23225CR	225	23500CR	500
23250CR	250	23550CR	550
23275CR	275	23600CR	600

12" SPRINGS			
PART #	RATE	PART #	RATE
22095CR	95	22250CR	250
22110CR	110	22275CR	275
22125CR	125	22300CR	300
22150CR	150	22350CR	350
22175CR	175	22375CR	375
22185CR	185	22400CR	400
22200CR	200	22500CR	500
22225CR	225		

#### **AVERAGE STREET ROD WEIGHTS**

YEAR	CAR TYPE	FRONT WEIGHT	REAR WEIGHT
'27	FORD COUPE	1200	1300
'28-'31	FORD COUPE	1350	1400
'32-'34	FORD COUPE	1400	1600
'35-'38	FORD COUPE	1600	1700
'39-'40	FORD COUPE	1700	1800
'41-'48	FORD COUPE	1750	1700
'32-'38	CHEVROLET, PLYMOUTH & DODGE COUPE	1500	1550
'39-'40	CHEVROLET, PLYMOUTH & DODGE COUPE	1600	1600
'41-'48	CHEVROLET, PLYMOUTH & DODGE COUPE	1700	1600
	,		
	OPTION	FRONT WEIGHT	REAR WEIGHT
	OPTION 4-DOOR SEDAN		REAR
		WEIGHT	REAR WEIGHT
	4-DOOR SEDAN	WEIGHT 0	REAR WEIGHT +125
	4-DOOR SEDAN SEDAN DELIVERY	0 +50	REAR WEIGHT +125 +200
	4-DOOR SEDAN SEDAN DELIVERY ROADSTER	0 +50 -50	REAR WEIGHT +125 +200 -50
	4-DOOR SEDAN SEDAN DELIVERY ROADSTER LESS FENDERS	WEIGHT  0 +50 -50 -100	REAR WEIGHT +125 +200 -50 -75
	4-DOOR SEDAN SEDAN DELIVERY ROADSTER LESS FENDERS AIR CONDITIONING	WEIGHT  0 +50 -50 -100 +75	### REAR WEIGHT ### +125

#### **COIL-OVER SPRING RATES**

FRONT				
INDEPENDENT	SUSPENSION	STRAIGHT AXLE		
CAR WEIGHT	SPRING RATE	CAR WEIGHT	SPRING RATE	
1350	350	1150	350	
1475	400	1350	400	
1550	450	1550	450	
1600	500	1600	500	
1750	550	1750	550	
	RE	AR		
INDEPENDENT	T SUSPENSION	STRAIG	STRAIGHT AXLE	
CAR WEIGHT	SPRING RATE	CAR WEIGHT	SPRING RATE	
1150	150	1000	150	
1350	175	1150	175	
1450	200	1350	200	
1550	225	1550	225	
1600	250	1600	250	
1750	275	1750	275	
1800	300			

# SPRINGS TAPERED SPRINGS





#### PRO SHOCKS VALVING OPTIONS INDEX

#### **MONOTUBE GAS SERIES**

#### **G & GC SERIES VALVE OPTIONS**

**ADJUSTABLE COMPRESSION RANGE** 

4 THROUGH 6, 5 THROUGH 7

**ADJUSTABLE** REBOUND RANGE

2 THROUGH 5.5, 3 THROUGH 6, 4 THROUGH 7

#### **TWIN TUBE SERIES**

#### A1 & ACF1 SERIES VALVE OPTIONS

ADJUSTABLE 3 THROUGH 6, 4 THROUGH 7, 6 THROUGH 9, REBOUND RANGE 8 THROUGH 10, 10 THROUGH 12, 12 THROUGH 14

#### **A2 & ACF2 SERIES VALVE OPTIONS**

**ADJUSTABLE** 3 THROUGH 7, 6 THROUGH 11, 8 THROUGH 12, REBOUND RANGE 10 THROUGH 14

#### A X & ACF X-SERIES VALVE OPTIONS

NON-ADJUSTABLE **COMPRESSION VALVE** 

2,3,4,4.5,5,5.5,6,6.5,7,8,9

NON-ADJUSTABLE 2,3,4,4.5,5,5.5,6,6T,6.5,7,7.5,8,9, REBOUND VALVE 10,11,12,13,14

**TWIN TUBE SERIES** 

#### A & AC SERIES VALVE OPTIONS

NON-ADJUSTABLE **COMPRESSION VALVE** 

0.5, 1, 2, 3, 4, 4.5, 5, 5.5, 6, 6.5, 7, 7.5, 8, 8.5, 9

NON-ADJUSTABLE REBOUND VALVE

0.5, 1, 2, 3, 4, 4.5, 5, 5.5, 6, 6.5, 7, 7.5, 8, 8.5, 9, 9.5, 10, 10.5, 11, 11.5, 12, 12.5, 13, 13.5, 14

#### **ASB SERIES VALVE OPTIONS**

NON-ADJUSTABLE COMPRESSION VALVE

0.5, 1, 2, 3, 4, 4.5, 5, 5.5, 6, 6.5, 7

NON-ADJUSTABLE REBOUND VALVE

0.5, 1, 2, 3, 4, 4.5, 5, 5.5, 6, 6.5, 7, 7.5, 8

#### **TA SERIES VALVE OPTIONS**

NON-ADJUSTABLE COMPRESSION VALVE

1, 2, 3, 4, 4.5, 5, 5.5, 6, 6.5, 7, 7.5, 8, 8.5, 9

NON-ADJUSTABLE REBOUND VALVE

0.5, 1, 2, 3, 4, 4.5, 5, 5.5, 6, 6.5, 7, 7.5, 8, 8.5, 9, 9.5, 10, 10.5, 11, 11.5, 12, 12.5, 13, 13.5, 14



# **SHOCK ACCESSORIES**



DESCRIPTION	PART #	PRICE
PRESSURE GAUGE - ALUMINUM	GAUGE	\$89.99



DESCRIPTION	PART #	PRICE
ALUMINUM ROD END - 9/16"	B200A	\$34.99
ALUMINUM ROD END - 1/2"	B275	\$34.99



DESCRIPTION	PART #	PRICE
NEW STYLE ROD END - 9/16"	B212	\$34.99
NEW STYLE 1" EXTENDED ROD END - 9/16"	B212-1B	\$34.99
*For coil-over shocks.		



DESCRIPTION	PART #	PRICE
GM BAR PIN ASSEMBLY - 9/16"	S512/514	\$17.99
GM BAR PIN ASSEMBLY - 1/2"	S577	\$15.99



DESCRIPTION	PART #	PRICE
RUBBER EYERING ASSEMBLY - 9/16"	S500	\$17.99
1/2" SLEEVE - 1/2"	S501	\$5.99
RUBBER EYERING ASSEMBLY - 1/2"	S575	\$15.99



DESCRIPTION	PART #	PRICE
STUD MOUNT ASSEMBLY - 9/16"	S506	\$17.99
STUD MOUNT ASSEMBLY - 1/2"	S576	\$17.99



DESCRIPTION	PART #	PRICE
STEEL ROD END - 9/16"	WB200	\$19.99



DESCRIPTION	PART#	PRICE
SNAP RING - PG, NEW TA C/O	C305PG	\$5.99
SNAP RING - SB COIL-OVER	C379	\$5.99
SPRING RETAINER CLIP - NEW STYLE	10243SR	\$6.99



DESCRIPTION	PART #	PRICE
1/2" BEARING - STEEL/STEEL	A901040009X	\$10.99
BEARING CLIP	1070X-1SR	\$0.99
REPLACEMENT 1/2" BEARING AND CLIP FOR NEW BODY WITH DOT ABOVE BEARING POSITION	1000	\$21.99



DESCRIPTION	PART #	PRICE
"DIAPER PIN" - BB	10157	\$10.99
"DIAPER PIN" - SB	C323	\$5.49



DESCRIPTION	PART #	PRICE
BUMP CUP	11000071610	\$74.99
BUMP CUP-BIG BODY	11000071611	\$74.99



DESCRIPTION	PART #	PRICE
1" EXTENSION - 9/16"	C510	\$19.99
2" EXTENSION - 9/16"	C520	\$19.99
1" EXTENSION - 1/2"	C515	\$19.99



DESCRIPTION	PART #	PRICE
SPANNER WRENCH	Z902	\$15.99



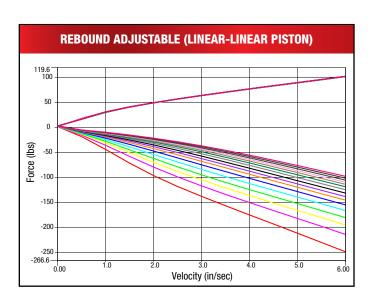
DESCRIPTION	PART #	PRICE
TRAVEL INDICATOR KIT - 2"	9900	\$5.99
TRAVEL INDICATOR KIT - 1.625"	9905	\$5.99

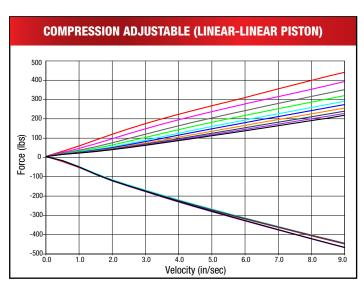
# **MONOTUBE GAS SERIES**

# G, GC SERIES SINGLE ADJUSTABLE SHOCKS

**◀ SEE PAGES 12-13 FOR G, GC SERIES SHOCKS.** 

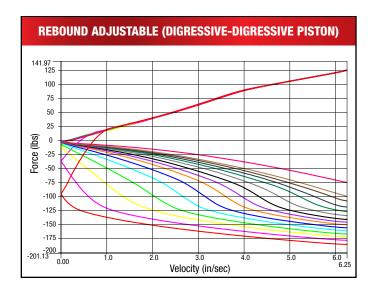
#### **LINEAR-LINEAR PISTON**

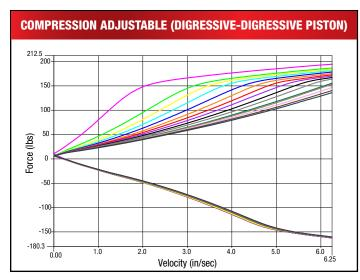






# **DIGRESSIVE-DIGRESSIVE PISTON**



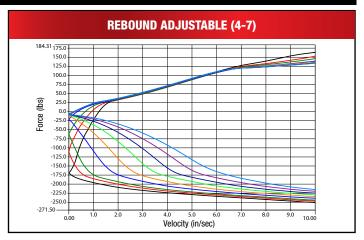


(ALUMINUM BIG BODY)

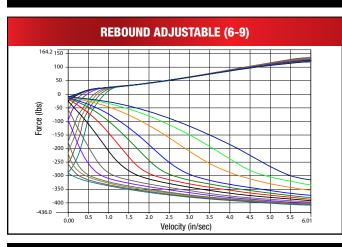
# A1, ACF1 SERIES SINGLE ADJUSTABLE

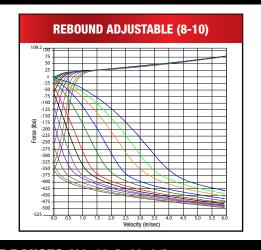
**◀ SEE PAGES 8-9 FOR A1, ACF1 SERIES SHOCKS.** 

# REBOUND ADJUSTABLE (3-6) REBOUND ADJUSTABLE (3-6) REBOUND ADJUSTABLE (3-6) REBOUND 155.0 100.0



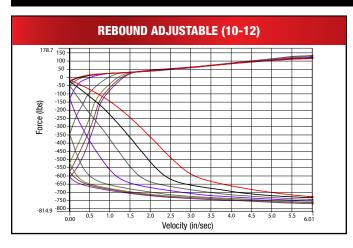
# **REBOUND ADJUSTABLE RANGES (6-9 & 8-10)**

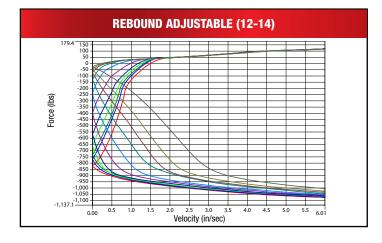






# **REBOUND ADJUSTABLE RANGES (10-12 & 12-14)**



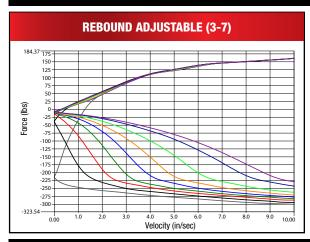


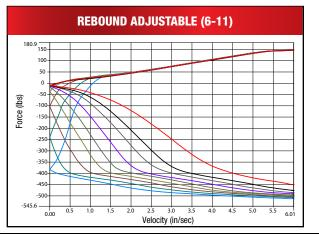
(ALUMINUM BIG BODY)

# A2, ACF2 SERIES DOUBLE REBOUND ADJUSTABLE

**◆ SEE PAGES 6-7 FOR A2, ACF2 SERIES SHOCKS.** 

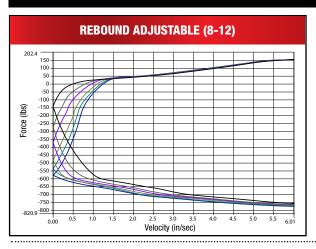
# **REBOUND ADJUSTABLE RANGES (3-7 & 6-11)**

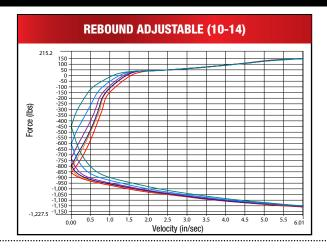






# **REBOUND ADJUSTABLE RANGES (8-12 & 10-14)**



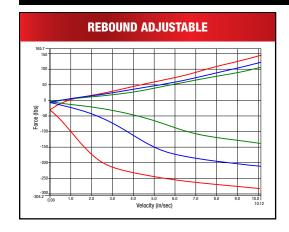




# ASB/SR SERIES (ALUMINUM SMALL BODY)

# **3-POSITION REBOUND ADJUSTABLE COIL-OVER**

#### **REBOUND ADJUSTABLE RANGE**



# ◆ SEE PAGES 24-25 FOR ASB/SR SERIES SHOCKS.



Soft, Medium & Firm Adjustments.



# Visit us online at PROshocks.com for more great products from the PRO Shocks product line!

At PRO Shocks, winning is everything. Building the best parts, providing industry leading technology, great customer service and quick shipping is what you can expect when you log onto PROshocks.com.



# Follow us on Social to keep up with all the action!

To stay updated on PRO Shocks' latest news, technical insights, event schedules, exclusive driver and shock tuner testimonials, as well as shock information, visit us online.





















**855-682-4404** www.PR0shocks.com